Deloitte.



ACTIVE

CONSOLIDATION

M&A

MEMBERS

RETENTION ENGAGEMENT

EUROPE FRANCHISE

TECHNOLOGY EXPERIENCE

IPO

MOTIVATION PERSPECTIVES

HEALTH & FITNESS

INNOVATION

BOUTIQUE PREMIUM

DISCOUNT OUTDOOR

DIGITAL

TRAINER CLUBS

GROWTH MARKET LIFESTYLE

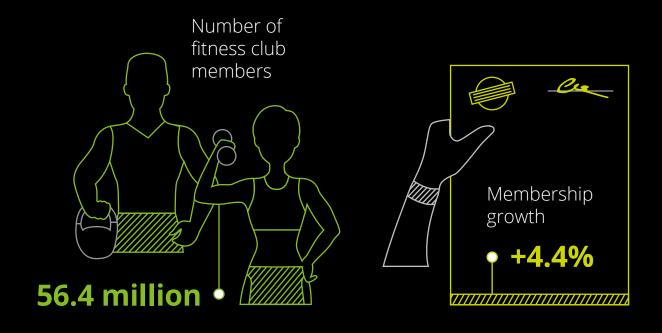
WEARABLES


European Health & Fitness Market

Report 2017


ntroduction	04
The European Fitness Market at a Glance	06
Executive Summary	09
Top 30 Operators – Rankings	12
Top 30 Operators – Profiles	21
Other Operators – Short Profiles	52
Recent Mergers & Acquisitions	56
Perspectives on the Market	67
Humphrey Cobbold	68
Jonathan Fisher	72
René Kalt	76
René Moos	80
Oscar Otteborn	84
Trends and Drivers in the European Fitness Market	88
The View from Brussels	96
Snapshot of the Equipment Industry	99
Key Takeaways from Consumer Research about Fitness and Wellness	107
Top Markets – Overview	116
Top Markets – Profiles	131
Appendix	168
About EuropeActive	169
EuropeActive Event Calendar	170
About Deloitte Sports Business Group	171
Methodology & Glossary	172
Acknowledgements	175

The European Fitness Market at a Glance









Average gross membership fee per month



The 30 largest operators had more than 12.7 million members at the end of 2016. This represents 22.5% of the total European market of 56.4 million health and fitness club members.

Executive Summary

In this fourth edition, the 2017 Europe-Active European Health & Fitness Market Report presents the most comprehensive analysis of the European health and fitness industry to date. The report presents current information on the main European fitness markets, the major club operators in Europe and recent merger and acquisition activities, as well as a snapshot of the leading equipment manufacturers worldwide.

As shown in the chapter on the leading operators, the top 10 European fitness operators, as measured by revenue, achieved total revenues of EUR 3.0 billion in 2016. This is equivalent to 11.4% of the total European fitness market, which illustrates that this market is still relatively fragmented. While the total revenues of the European fitness market (including all EU-28 countries as well as Norway, Russia, Turkey and Switzerland) decreased by -0.5% to EUR 26.3 billion in 2016, the yearon-year growth rate amounts to 3.1% at constant currency. This is due to negative exchange rate effects in the UK (-11.1%), Turkey (-9.9%), Russia (-9.0%), Poland (-4.2%), Norway (-3.8%), Switzerland (-2.1%) and Sweden (-1.1%).

Currency-adjusted market growth of 3.1% is primarily related to a 3.4% increase in the number of clubs across all countries, as well as an increase in the average membership per club (+0.9%), leading to a

total increase in members by 4.4%. This is partly offset by a negative development of average monthly membership fees, which decreased by -1.3% at constant currency, following the continued expansion of low-cost operators in the European market.

With respect to membership, the 30 largest operators had more than 12.7 million members at the end of 2016, an increase of 15.5% over the previous year's top 30. This represents 22.5% of the total European market of 56.4 million health and fitness club members at the end of 2016.

The leading operator in terms of membership remains the German discount chain McFIT Group, with an estimated 1.5 million members. The Dutch low-cost operator Basic-Fit reported 1.21 million members at the end of 2016, while the British chain Pure Gym ranks third after increasing its membership by 150,000 to 820,000 in 2016.

All three operators were also among the five fastest-growing operators in terms of members, the others being German discount chain FitX (+140,000 to 340,000) and Swiss-based Migros Group (+256,000 to 451,000). While Migros continued to grow organically by 15,000 members in the Swiss market, its overall growth was mainly due to the addition of franchise operator INJOY (241,000 members) to its portfolio.

This acquisition also places Migros Group (EUR 366 million in revenues) third in the European revenue ranking behind British premium operators Virgin Active (EUR 499 million) and David Lloyd Leisure (EUR 442 million). Migros is followed by Scandinavian market leader Health & Fitness Nordic (EUR 337 million) and McFIT Group (EUR 327 million). Overall, the revenues of the top 10 operators increased by 19.8% at constant currency and 12.2% in euros in 2016, as revenues in euros were negatively affected by the aforementioned exchange rate effects with six of the ten leading companies operating in the UK or Russia.

In 2016, health and fitness club operators remained highly attractive to investors from both inside and outside the industry. As presented in the merger and acquisitions section, there were 17 major M&A transactions in 2016, which ranks only slightly below 2014 and 2015 (19 transactions each) despite the market uncertainty in the deal-heavy UK market connected with the Brexit. This is another indicator of the attractiveness of health and fitness operators to both strategic and financial investors.

In addition to its focus on operators, this report also contains a snapshot of the global equipment industry, highlighting the status and development of leading fitness equipment suppliers. 2016 was another

year of strong growth for the global commercial fitness equipment industry, which has an estimated market size of EUR 2.76 billion. The selected leading manufacturers, which account for 79% of the total commercial market, achieved a growth rate of 14.3% in 2016 (+5.4% on a like-for-like basis, excluding the acquisitions of Cybex by Life Fitness and Octane Fitness by Nautilus).

This report also provides profiles of the largest national fitness markets in Europe. Together, the 18 countries analysed have 54.1 million members (96.0% of the European market), revenues of EUR 25.6 billion (97.3%) and 49,822 clubs (91.1%). With a total market volume of more than EUR 26.3 billion, Europe continues to be the largest fitness market in the world. By comparison, the United States recorded revenues of EUR 23.3 billion (USD 25.8 billion) in 2015 according to the IHRSA Global Report 2016. At the same time, the total market volume exceeds that of the European football market, which amounted to EUR 22.0 billion in the 2014/15 season.

As shown in Figure 1, the two largest national fitness markets in Europe are the United Kingdom and Germany with revenues of EUR 5.1 billion each in 2016. When combined with France (EUR 2.5 billion), Italy (EUR 2.2 billion) and Spain (EUR 2.2 billion), the five leading countries account for 65% of the total European health and fitness market.

At the same time, Eastern European markets such as Poland, Russia and Turkey have entered the top 10, and although these countries have had slower membership growth than the other markets, they will likely offer higher growth potential in the medium to long-term.

In terms of membership, Germany remains the largest market in Europe with a total of 10.1 million members, exceeding the 10 million mark for the first time in 2016. The UK is second with 9.3 million members, followed by France (5.5 million), Italy (5.3 million) and Spain (5.1 million).

As shown in Figure 2, the three largest markets also displayed above-average membership growth rates in 2016, mainly driven by the continued expansion of low-cost operators in all three countries. It should be noted that in all top 10 markets, total membership increased by at least 2.3%, even though considerable differences remain between the individual markets. Turkey and Russia still display considerable market potential with penetration rates of 2.4% and 2.0% respectively. By contrast, Sweden is the most developed market with a penetration rate of 21.1%, which underlines both the relatively high proportion of physically active people in the Swedish population, the higher urbanisation rate, and the presence of various professional large fitness operators in the country.

This report is the most comprehensive piece of research on the European health and fitness market to date, but it is still only a step towards more transparency and knowledge in this industry. Obtaining reliable data on the development of individual national markets and leading fitness operators of the European health and fitness industry remains challenging.

Fig. 1 – Top 10 European fitness markets by revenue in million EUR and share of the European market (2016)



Fig. 2 – Total membership, membership growth and penetration rate of top 10 European fitness markets (2016)

Membership growth



Note: Bubble size represents total membership as of 2016 Sources: EuropeActive, Deloitte



Market insights

The Netherlands have a total of 2.84 million fitness club members in 1,950 fitness clubs across the country. This equates to 16.7% of the total population, which is the third-highest penetration rate in the European countries analysed. This is backed by the data from the 'Rapportage sport 2014' study, published by the Sociaal en Cultureel Planbureau (SCP), which states that 21.8% of Dutch people participate in fitness, although not necessarily as fitness club members. With regard to the club structure, the ten leading operators in the Netherlands comprise 27% of the total number of clubs and 35% of the total membership base.

Basic-Fit is the market leader with 148 clubs, followed by the SportCity/Fit For Free conglomerate (97 clubs) and franchise operator Anytime Fitness (55 clubs), which operates in the mid-market with average monthly membership fees of about EUR 40 per month. While low-cost operators have a strong influence on the Dutch market, the country also has a large mid-market segment as well as a fair share of premium and boutique operators such as Fit20, which increased its number of clubs from 66 in 2015 to 84 in 2016 but remains relatively small overall with 8,600 members. The standard VAT rate is 21%; for fitness services, a discounted rate of 6% applies.

National association

Fit!vak

Ronald Wouters http://fitvak.com/

Fig. 61 - Leading regular operators by number of clubs


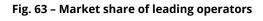


Fig. 62 - Leading micro club operators by number of clubs











		2015	2016	EHFMR average (2016)
U	Total population	16.9m	17.0m	
	Population 15–64	11.1m	11.1m	
	Disposable income/person*	EUR 22,729	EUR 23,381	EUR 23,099
	% of population engaging in physical activity*	58.1%	58.1%	43.4%
	% of population with fitness club membership	16.4%	16.7%	8.1%
	Fitness club members	2,770,000	2,840,000	
	Number of clubs	1,900	1,950	
	Members/club	1,458	1,456	1,087
	Physically active people in population/club	5,169	5,060	4,358
	Total revenue (excl. VAT)	EUR 1,292m	EUR 1,324m	
	Average membership fee/month (incl. VAT)	EUR 37.4	EUR 37.4	EUR 41.9
	Average membership fee as % of disposable income	2.0%	1.9%	2.2%

^{*}Disposable income figures relate to the respective prior year periods; Physical activity relates to people that are physically active with at least some regularity, according to the EU Eurobarometer 'Sport and physical activity' in 2013. This study did not include Norway, Russia, Switzerland and Turkey.

Regional Deloitte contacts



Deloitte France Philippe DardeletDirector
pdardelet@deloitte.fr



Deloitte Norway Sheil MaldeDirector
smalde@deloitte.no



Deloitte Poland & CEE Marcin DiakonowiczPartner
mdiakonowicz@deloittece.com



Deloitte Spain Fernando PonsPartner
fponsortega@deloitte.es



Deloitte UK Anthony ReidDirector
anthonyreid@deloitte.co.uk

EuropeActive European Health & Fitness Market Report 2017

Report as of 31.12.2016

Publisher: EuropeActive Authors: Herman Rutgers, Karsten Hollasch, Fabian Menzel, Björn Lehmkühler Publication date: April 2017 Price: EUR 249 (for EuropeActive members: EUR 99);

All rights reserved. Nothing in this publication may be duplicated, stored in an automated data file, or made public, in any form, whether electronic, mechanical, by means of photocopies or in any other way, without prior written consent from EuropeActive.

prices including VAT, please order via http://www.europeactive.eu/

Deloitte.



Your contacts



Karsten HollaschPartner
Deloitte Sports Business Group
khollasch@deloitte.de



Herman Rutgers
Board Member
EuropeActive
herman@hrutgers.eu



Nathalie Smeeman
Executive Director
EuropeActive
nathalie.smeeman@europeactive.eu



Fabian MenzelManager
Deloitte Sports Business Group
fmenzel@deloitte.de



Björn LehmkühlerSenior Consultant
Deloitte Sports Business Group
blehmkuehler@deloitte.de













Deloitte refers to one or more of Deloitte Touche Tohmatsu Limited, a UK private company limited by guarantee ("DTTL"), its network of member firms, and their related entities. DTTL and each of its member firms are legally separate and independent entities. DTTL (also referred to as "Deloitte Global") does not provide services to clients. Please see www.deloitte.com/de/UeberUns for a more detailed description of DTTL and its member firms.

Deloitte provides audit, risk advisory, tax, financial advisory and consulting services to public and private clients spanning multiple industries; legal advisory services in Germany are provided by Deloitte Legal. With a globally connected network of member firms in more than 150 countries, Deloitte brings world-class capabilities and high-quality service to clients, delivering the insights they need to address their most complex business challenges. Deloitte's more than 244,000 professionals are committed to making an impact that matters.

This communication contains general information only not suitable for addressing the particular circumstances of any individual case and is not intended to be used as a basis for commercial decisions or decisions of any other kind. None of Deloitte GmbH Wirtschaftsprüfungsgesellschaft or Deloitte Touche Tohmatsu Limited, its member firms, or their related entities (collectively, the "Deloitte network") is, by means of this communication, rendering professional advice or services. No entity in the Deloitte network shall be responsible for any loss whatsoever sustained by any person who relies on this communication.